

# 32.768kHz Series OX / OY Type

# 3.2 x 2.5 / 2.5 x 2.0 mm SMD Oscillator


#### FFATURE

- Conforms to AEC-Q200
- Tight symmetry (45 to 55%) available.
- Operation voltage: 1.8V, 2.5V, 3.3V
- Tri-state enable/disable
- Built-in ASIC enables reduction of current consumption.

# TYPICAL APPLICATION

- Typically used for real time clock application.
- Mobile Phone
- DSC, Set-top Box , HDTV
- Car navigation systems.

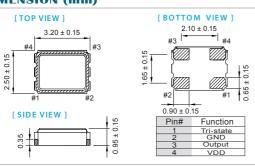
# Actual Size

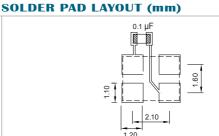


**RoHS Compliant** 

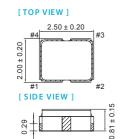
## .

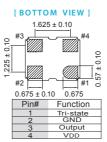
# DIMENSION (mm)

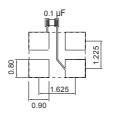




To ensure optimal oscillator performance, place a by-pass capacitor of  $0.1\mu F$  as close to the part as possible between Vdd and GND pads.







To ensure optimal oscillator performance, place a by-pass capacitor of  $0.1\mu F$  as close to the part as possible between Vdd and GND pads.

### **ELECTRICAL SPECIFICATION**

Parameter	3.3V		2.5V		1.8V		Unit
	Min.	Max.	Min.	Max.	Min.	Max.	Offic
Supply Voltage Variation (VDD)	VDD-10%	VDD+10%	VDD-10%	VDD+10%	VDD-10%	VDD+10%	V
Supply Current (@ 15pF load)	_	120	-	120	-	120	uA
(@ no load)	-	80	-	80	_	80	uA
Duty Cycle	45	55	45	55	45	55	%
Output Level (CMOS) Output High (Logic "1")	2.97	-	2.25	_	1.62	-	V
Output Low (Logic "0")	_	0.33	_	0.25	_	0.18	
Transition Time:Rise/Fall Time+	_	50	-	50	_	50	nSec
Start Time	_	2	_	2	_	2	mSec
Tri-State(Input to Pin 1) Enable (High voltage or floating)	2.31	_	1.75	_	1.26		V
Disable (Low voltage or GND)	-	0.99	-	0.75	_	0.54	
Aging (@25 °C 1 st year)	_	±3	_	±3	_	±3	ppm
Storage Temp. Range	-55	125	-55	125	-55	125	℃

Standard frequencies are frequencies which the crystal has been designed and does not imply a stock position

+Transition times are measured between 10% and 90% of VDD, withan output load of 15pF

### FREQ. STABILITY vs. TEMP. RANGE

ppm Temp. (℃)	<u>±20</u>	±25	±40	±50
-10 <b>~</b> +60	0	0	0	0
-20~+70	Δ	0	0	0
-40~+85	×	Δ	0	0
-40~+105	×	×	0	0
-40~+125	×	×	$\triangle$	0

<sup>\*</sup> O: Available \( \triangle : Conditional \) X: Not available

\*Inclusive of calibration @ 25°C, operating temperature range, input voltage variation, load variation, aging (1st year), shock, and vibration load variation

Note: not all combination of options are available. Other specifications may be available upon request.